PRODUCT SPECIFICATIONS

DRILL RIG

Aulti-speed rotarty adjustable to suit ground conditions excelling at rock drilling

Powerful Cummins X12 T4F

- → 56' extra-long stroke, featuring fast winches
- Real-time display the location of the kelly bar locks while using the inter-lock kelly bar

IIISR285MV

7' 2"

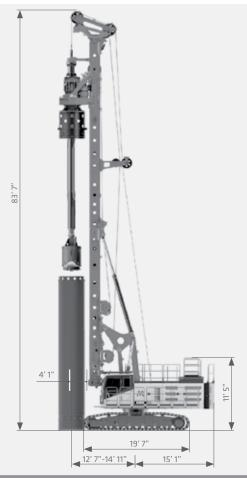
Max. Drilling Diameter **308' 5''**

Max. Drilling Depth

210,205 lbf ft Rated Output Torque 450 hp / 1800 rpm Engine Power

DIMENSIONS

m * m 1 1 m
m m
I I m
I I m
m
m
m
m
1
in
1
in
00 rpm
m
m n
n
n
n m
n m ım
n m ım kg



KELLY BAR		WEIGHT	DEPTH	OPTION
Inter-Locking Kelly	Ф508×4×16	29,542 lbs / 13 400 kg	187' / 57 m	
	Ф508×4×17	31,085 lbs / 14 100 kg	200' / 61 m	Standard
Friction Kelly	Ф508×6×16	33,069 lbs / 15 000 kg	289' / 88 m	
	Ф508×6×17	34,833 lbs / 15 800 kg	308' / 94 m	

Note: SANY drill pipe can be customized according to actual demand.

In the interest of continual equipment development, SANY America Inc. reserves the right to change these specifications at any time without prior notification. ©2023 SANY America Inc. DRGPS23SR285MV001

STANDARD FEATURES

> * Friction kelly / inter-locking kelly depth ** Width when dismantling the cab bride

** Width when dismantling the cab bridge platform

PRODUCT SPECIFICATIONS DRILL RIG || \$R285MV



R285MV	ENGINE
5	11.8L Cummins
S	Auto-idle
S	Dual-element dry air filter
S	Batteries 24V (2–12V)
S	Coolant expansion tank
S	Electronic engine control
S	Engine coolant to -37 deg. C (-34 deg. F)
S	Fuel filter with water separator
S	Full-flow oil filter
S	70% (35 deg.) off-level capability
	HYDRAULIC SYSTEM
S	Spring-applied, hydraulically released automatic swing brake
S	Auxiliary hydraulic-flow adjustments through monitor
S	Centralized lubrication system with convenient grease points
S	Lift power boost on joystick
S	Auxiliary hydraulics with load sensitivity electric control
S	Auxiliary pilot and electric controls
S	Positive flow control pump
	UNDERCARRIAGE
S	Planetary drive with axial piston motors
S	Spring-applied, hydraulically released automatic propel brake
S	Track guides, front idler and 2 additional per side
S	2-speed travel selection
S	Upper carrier rollers (2)
S	Sealed and lubricated track chain
S	Triple semi-grouser shoes, 800 mm (31.5")
S	Undercarriage frame opening guard
	ATTACHMENT
0	Customized Drilling tools
0	Kelly bars (friction / interlock)
S	High speed spin off rotary head
0	CFA kit
0	Low headroom Kit
	OPERATOR STATION
S	Adjustable independent-control positions (levers-to-seat, seat-to-pedals)
S	AM/FM radio with USB charging and Bluetooth [®] connectivity
S	ROPS/FOPS Certification
S	One-button start
S	Auto climate control/air conditioner/heater/pressurizer
S	Built-in operator's manual storage compartment and manual

PRODUCT SPECIFICATIONS DRILL RIG || \$R285MV



s = standard / **o** = optional

3 = 5tanaara /	
SR285MV	OPERATOR STATION (CONTINUED)
S	12 and 24V outlets 60 watt 5 amp
S	Deluxe air suspension cloth seat with adjustable armrests
S	Heavy duty rubber floor mat
S	Front windshield wiper with intermittent speeds
S	Hour meter, electric
S	Hydraulic shutoff lever, all controls
S	Interior light
5	Large cup holder
S	Digital Power mode selection: 3 power modes- low, standard, and high
S	Multifunction color LCD monitor with: Diagnostic capability / Multiple-language / Maintenance tracking / Clock
S	System monitoring with alarm features: Auto-idle indicator, engine air cleaner restriction indicator light, engine check, engine coolant temperature indicator light with audible alarm, engine oil pressure indicator light with audible alarm, low-alternator-charge indicator light, low-fuel indicator light, low DEF indication with audible alarm, fault code alert indicator, fuel-rate display, wiper-mode indicator, work-lights-on indicator, and work-mode indicator
S	Motion alarm with cancel switch (conforms to SAE J994)
S	Seat belt, 2", non-retractable
S	Hydraulic oil filter restriction indicator light
S	Protection screens for cab front, rear, and side
0	GPS
	ELECTRICITY
S	60-amp alternator
S	Ground level electrical disconnect (lockout tag out)
S	10.4" HD touchscreen Display
S	Main winch pin tension sensor
S	Depth measurement sensor
S	Auxiliary winch limit
S	Rearview camera
S	Main winch camera
S	Right side safety camera
S	Counter weight alarm light
S	Right swing light
0	Aviation warning light
0	Anemometer
0	Auxiliary winch pin tension sensor
0	Remote controller
0	Safety belt alarm

PRODUCT SPECIFICATIONS DRILL RIG || SR285MV

LOW HEADROOM				
PILE				
Max. drilling diameter	7' 2"	2 200 mm		
ROTARY DRIVE				
Rated output torque	210,205 lbf·ft	285 kN·m		
Rotation speed	5~27	5~27 rpm		
CROWD SYSTEM				
Crowd force	59,574 lbf	265 kN		
Line pull	79,807 lbf	355 kN		
Stroke	15' 1"	4 600 mm		
LOW HEADROOM-12m***				
Overall height	43' 7"	13 280 mm*		
Overall height	38' 3"	11 655 mm**		
Operating weight	194,007 lbs	88 t		
LOW HEADROOM-15m				
Overall height	53' 5"	16 270 mm*		
Overall height	48' 2"	14 680 mm**		
Operating weight	205,030 lbs	93 t		
LOW HEADROOM-18m				
Overall height	61' 7"	18 780 mm*		
Overall height	59' 3"	18 050 mm**		
Operating weight	211,644 lbs	96 t		

CFA MODE					
PILE					
Max. drilling diameter	3' 11"	1200 mm			
Max. drilling depth	88' 7"	27 m			
ROTARY DRIVE					
Rated output torque	210,205 lbf·ft	285 kN·m			
Rotation speed	5~27	5~27 rpm			
CROWD SYSTEM					
Crowd force	59,574 lbf	265 kN			
Line pull					
Stroke	62' 4"	19 000 mm			
MAIN WINCH					
CFA Max.Lifting	224,810 lbf	1 000 kN			
Wire rope diameter	1.42"	36 mm			
Max. line speed	57.4 ft/min	17.5 m/min			
OVERALL MACHINE					
Overall height	108' 6"	33 060 mm			
Operating weight	244,713 lbs	111 t			

* the higher location of boom. ** the lower location of boom.

In the interest of continual equipment development, SANY America Inc. reserves the right to change these specifications at any time without prior notification.

All imperial numbers have been rounded to the nearest whole number.

KELLY BAR		WEIGHT		DEPTH		OPTION
Inter-Locking Kelly	Ф508×4×9	16,865 lbs	7 650 kg	95' 2"	29 m	
	Ф508×4×11	21,517 lbs	9 760 kg	127' 11"	39 m	Standard
	Ф508×5×5	16,998 lbs	7 710 kg	72' 2"	22 m	
	Ф508×5×9	18,960 lbs	8 600 kg	118' 1"	36 m	
	Ф508×5×11	23,369 lbs	10 600 kg	164' 1"	50 m	

Ratings are based on ISO 10567:2007. Lift capacity does not exceed 75% of tipping load with the machine on firm, level ground or 87% of hydraulic lifting capacity.

Low headroom mode: standard mode can quickly switch to low headroom mode.

CFA mode: directly switch to CFA mode by changing a few parts, such as dedicated pulley yoke, balancing rope device, Auger cleaner etc.

Customized construction method:

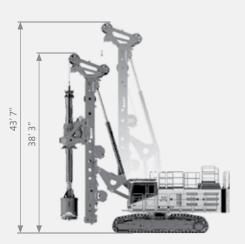
displacement pile device, soilmixing, CFA needs to be preordered.



SANY America Inc. 318 SANY Way Peachtree City, Georgia 30269 470,552.SANY ©2023 SANY America Inc. DRGPS23SR285MV00

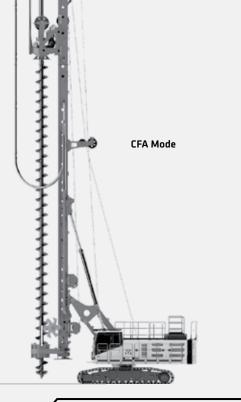
Low Headroom Mode

108' 6"





sanyamerica.com





*Warranty applies to 2023 Drill Rig models only.