PRODUCT SPECIFICATIONS



FORKLIFT TRUCK SCP160A-6

- Enclosed cab with automatic climate control and with a high back, cloth, air suspension seat
- Powered tilting cab

Α

→ Reverse camera with object detection system

B

→ Powerful Cummins engine

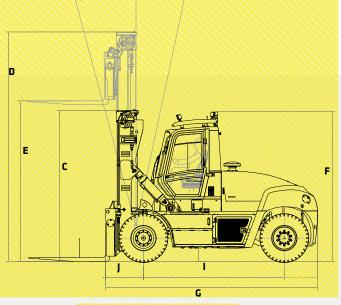


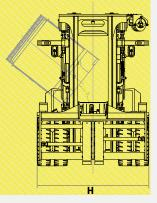
Rated Load Capacity

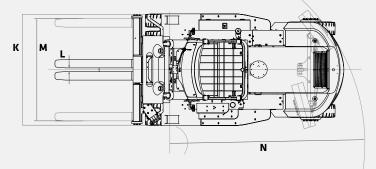
42,990 lbs Weight Without Load 130"

Wheelbase

Cummins Diesel Engine







D	IMENSIONS			
MAST				
А	Forward Tilt	12	0	
В	Back Tilt	15	0	
С	Height Lowered	140"	3 545 mm	
D	Height Extended	212"	5 380 mm	
Е	Lift Height	148"	3 760 mm	
OV	ERALL			
F	Cab height	138"	3 510 mm	
G	Length to Load Face	196"	4 970 mm	
н	Width	103"	2 370 mm	
I	Wheelbase	130"	3 300 mm	
J	Load Distance	35"	891 mm	
FORK				
	Thickness	3.5"	90 mm	
	Width	8"	200 mm	
	Length	96"	2 440 mm	
CARRIAGE				
К	Width	99"	2 520 mm	
FORK SPREAD				
L	In-In Minimum	3.4"	86 mm	
м	Out-Out Maximum	94.3"	2 396 mm	
GROUND CLEARANCE				
	Minimum Ground Clearance	11.8"	300 mm	
AI	SLE WIDTH			
	With Load Length	319"	8 102 mm	

In the interest of continual equipment development, SANY America Inc. reserves the righ to change these specifications at any time without prior notification.

180"

4 571 mm

TURNING RADIUS

DIMENSIONS

STANDARD FEATURES

PRODUCT SPECIFICATIONS FORKLIFT TRUCKS SCP160A-6 SANY



s = standard / o	ə = optional		
SCP160A-6	ENGINE		
S	QSB 6.7l Cummins Diesel with 164HP @ 2,300rpm		
S	Tier 4 Final EPA Emissions Compliant		
S	High Intake, Long Life Air Filter w/ Safety Element		
5	Fuel Filter with Water Separator		
S	Variable Geometry Turbocharger		
S	500-Hr Engine-Oil-Change Interval		
S	Electronic Controlled		
S	24V, 70A Alternator		
	DRIVETRAIN		
S	Dana TE-10 Transmission		
5	3 FWD & 3 REV gears		
5	Kessler D81 Drive Axle		
5	Heavy Duty Wet Disc Brakes		
5	Electronically Actuated Parking Brake		
S	6 x 12.00-20 Pneumatic Tires		
	MAST		
S	Duplex Mast, MFH 148", OALH 140", EXT 212"		
0	Duplex Mast, MFH 196", OALH 164", EXT 261"		
S	Hook Type Carriage		
0	Apron Type Carriage		
S	Simultaneous and Independent Fork Positioner		
0	Side Shift Carriage		
S	96" x 7.87" x 3.54" Pin Type Forks		
	CABIN		
5	High Visibility Enclosed Cabin w/ Curved Glass		
S	Grammer Air Suspension Cloth Seat		
S	Climate Control with A/C and Heat		
S	Ergonomic Multifunction Joystick		
0	Individual Hydraulic Control Levers		
s	Telescoping and Tilting Steering Column		

In the interest of continual equipment development, SANY America Inc. reserves the right to change these specifications at any time without prior notification.

PRODUCT SPECIFICATIONS FORKLIFT TRUCKS || SCP160A-6



s = standard / c	o = optional		
SCP160A-6	CABIN (CONTINUED)		
S	Steering Wheel Spinner Knob		
S	AM/FM Radio with 2 Speakers and USB Connectivity		
S	Front, Rear and Top wiper		
S	Top Retractable Sun Shade		
S	12V/24V Power Supply		
S	Push Button Applied Park Brake		
S	Reading Light		
S	Exterior Cabin Mounted Mirrors		
S	Powered Tilting Cabin for Ease of Maintenance		
	ACCESSORIES		
S	Reverse Camera w/ 7" Color Display		
S	Rear Object Detection Sensor up to 10"		
S	Common Greasing Points for Steer Axle and Mast		
S	Automatic Engine Fire Extinguisher		
S	Locking Fuel Cap		
0	Travel Speed Limiter		
0	Integrated Tire Pressure Monitoring System		
0	Extreme Cold Climate Package (Fuel, Engine and Hydraulics)		
0	Customized Colors or Labels		
S	Lockable Battery Disconnect Switch		
0	Steer Wheel Lug Nut Protection		
0	Rear Lifting Eyes		
	LIGHTS		
S	2 Front Fender Mounted LED Lights		
S	2 Front Cab Mounted LED Lights		
S	2 Rear Cab Mounted LED Lights		
S	2 Mast Mounted LED Working Lights		
S	Indicator and Hazard lights		
S	Rotating Amber Beacon		
0	Additional LED Lights		

In the interest of continual equipment development, SANY America Inc. reserves the right to change these specifications at any time without prior notification. ©2023 SANY America Inc. PORBR23SCP160A001

PRODUCT SPECIFICATIONS FORKLIFT TRUCKS || SCP160A-6

SPECIFICATIONS

1	CEN	JEC	2AL

WORKING RANGE

GENERAL				
Rated Load Capacity	35,000 lbs	16 000 kg		
Load Center	24"	610 mm		
Load Distance	35"	891 mm		
Wheelbase	130"	3 300 mm		
Hydraulic Tank Capacity	48 gal	180 l		
Fuel Tank Capacity	71 gal	270 l		
WEIGHTS				
Total Truck Weight without Load	42,990 lbs	19 300 kg		
Axle Loading with Load				
Front	72,530 lbs	32 900 kg		
Rear	5,730 lbs	2 600 kg		
Axle Loading without Load				
Front	21,160 lbs	9 600 kg		
Rear	21,830 lbs	9 900 kg		
WHEELS				
Tire Type	Pneumatic			
Tire Size				
Drive	12.00-2	0 20PR		
Steer	12.00-2	0 20PR		

POWERTRAIN			
ENGINE			
Туре	Cummins QS	Cummins QSB 6.7 Diesel	
Emmissions Type	EPA Tier	EPA Tier 4 Final	
Output			
Rated	164 hp	122 kW	
Governed Speed	2,300 rpm		
Cylinders			
Number	6		
Disp	6.7 l		
Turbocharger	Variable geometry		
ALTERNATOR			
Amps	24V	120A	
Drive Axle	Kessle	Kessler D81	
Transmission	Dana	Dana TE10	
GEARS			
Forward	3		
Reverse	3		
BATTERY			
Capacity	24 V 12	24 V 120 Ah	
BRAKES			
Service	Wet Disc		
Parking	Dry E	Dry Disc	
TANK CAPACITY			
DEF	5 gal	19 l	

PERFORMANCE			
SPEED			
Travel			
With Load	15.5 mph	25 km/h	
Without Load	16.8 mph	27 km/h	
Lifting			
With Load	69 ft/min	0.35 m/s	
Without Load	79 ft/min	0.40 m/s	
Lowering			
With Load	98 ft/min	0.5 m/s	
Without Load	94 ft/min	0.48 m/s	
DRAWBAR			
Pull-Max	30,350 lbf	135 kN	
GRADEABILITY @ 1 MPH (1.6 KM/H)			
With Load	339	%	

right to change these specifications at any time without prior notification.

MAST		
TYPE	Duplex	
*Height Maximum	148"	3 761 mm
*OALH	140"	3 545 mm
*Extended	212"	5 380 mm
*Freelift	-	-
Fork Type		Pin
Carriage Type	Н	look

* All imperial numbers have been rounded to the nearest whole number. *Additional mast heights available.



470.552.SANY



sanyamerica.com



*Warranty applies to 2023 Forklift, Container Handler and Reach Stacker models only.