SMG200C-8

PRODUCTSPECIFICATIONS

SANY



STANDARD FEATURES

- → 14-foot blade to quickly handle even large jobs
- Joystick controls for grading and steering wheel for roading offer simple-to-learn operation
- Air-conditioned cab and heated air ride seat standard for operator comfort
- Open cab design with rear-view camera maximizes line of sight and visibility

Engine Output - Net 253 hp / 186 kW

Operating Weight
45,768 lb / 20 760 kg

Moldboard Width
14 ft / 4 270 mm

PRODUCT SPECIFICATIONS

5ANY SMG200C-8

Machine Parameters

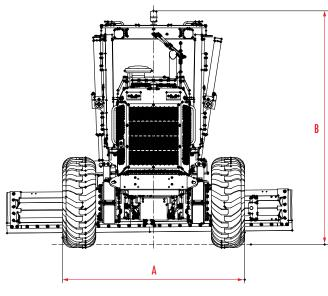
Cummins QSL9-C250	
253 hp	186 kW
1,500 rpm	
543.1 in³	8.9 L
Yes	
	253 hp 1,500 543.1 in³

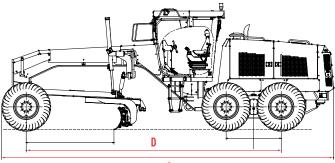
OPERATING		
Frame Type	Articulated	
Moldboard	14 ft	4 270 mm
Moldboard - Cutting Depth	28.15 in	715 mm
Moldboard Height	24.41 in	620 mm
Moldboard - Lift Above Ground	18.9 in	480 mm
Frame Articulation	22°	
Front Wheel Lean	17°	
Axle Oscillation	16°	
Turning Radius - Minimum	295.28 in	7.5 m
Transport Width	107.28 in	2 725 mm
Fuel Tank	89.82 gal	340 L
Telematics Available	Yes	

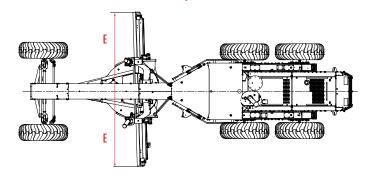
POWERTRAIN		
Drive Configuration	6 x 4	
Traction Aid	Manual Differential Lock	
Service Brake Type	Wet Multiple-Disc	
Number of Axles	2	
Tire Size - Standard	17.5-25	

TRANSMISSION		
Transmission Type	Direct-Drive, Power Shift	
Number of Speeds	8-Forward	

WEIGHT		
Operating Weight	45,107 lb	20 460 kg
Operating Weight - Maximum	45,768 lb	20 760 kg
Loading - Rear Axle / Tandem	33,808 lb	15 335 kg
Blade Down Pressure	19,925 lbf	9 038 kgf







OVERALL DIMENSIONS STANDARD **METRIC** A Width Over Std Tires 107.28" 2 725 mm B Height Over ROPS 137.72" 3 498 mm C Overall Length 361.69" 9 187 mm D Wheelbase (F/R) 248.03" 6 300 mm E Width - Moldboard 4 270 mm

In the interest of continual equipment development, SANY America, Inc. reserves the right to change these specifications at any time without prior notification.